A 10 Year Analysis of Fitness to Practise Referrals of SCW's

What can we learn?



Staging Posts along the way







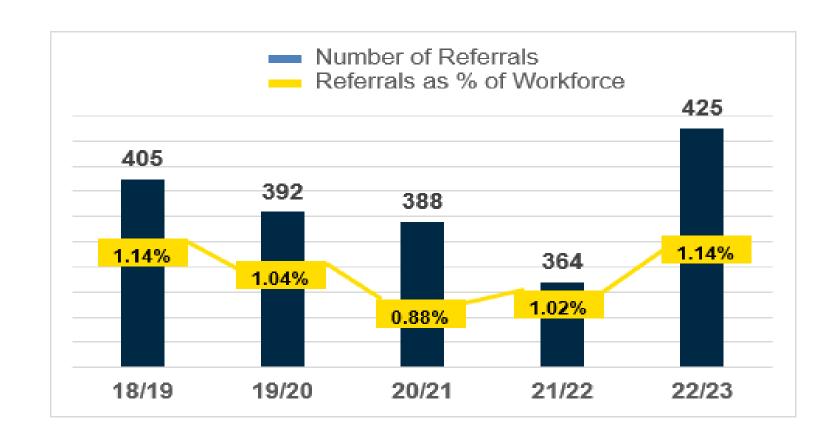






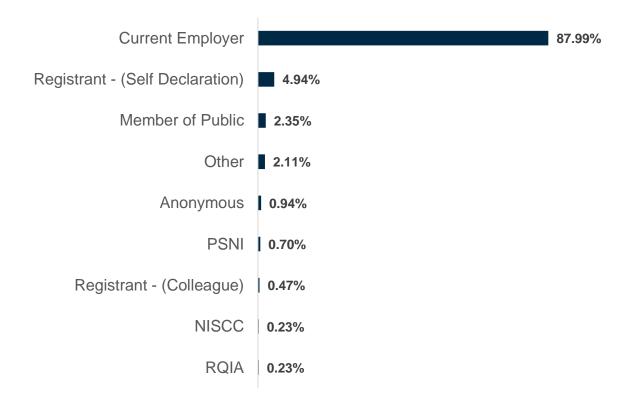
Referral rate as % of Social Care Workforce (2018-23)





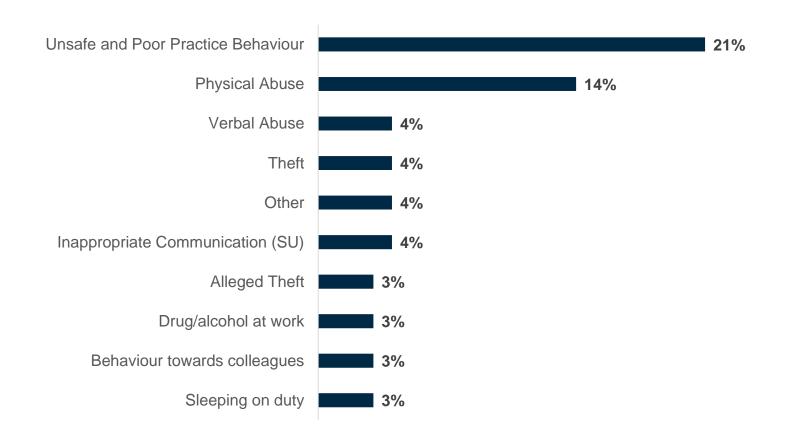
Referral Sources





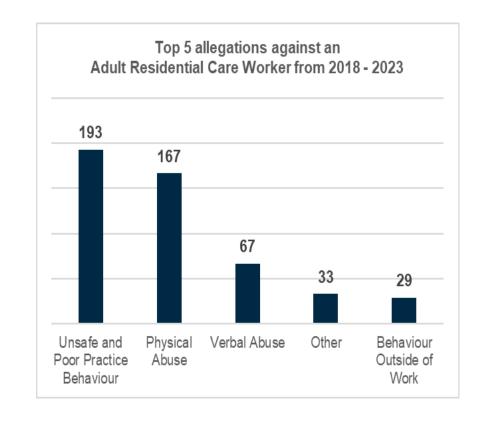


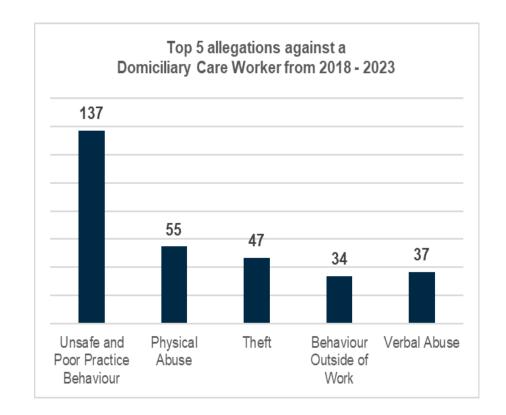




Referrals by Job Role



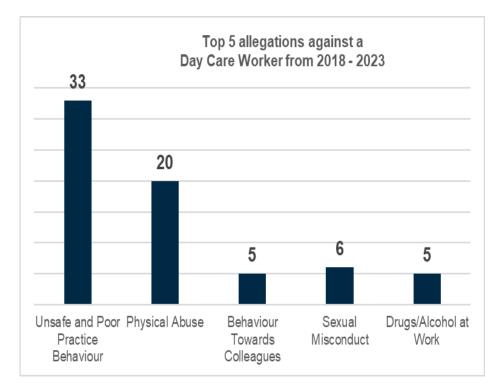






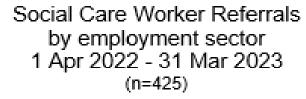


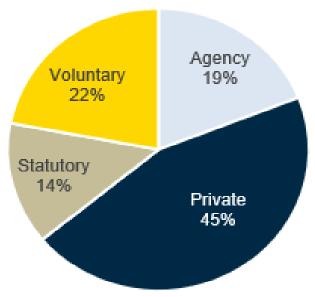




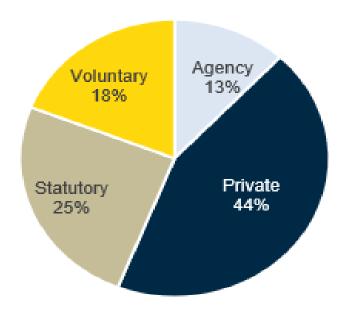




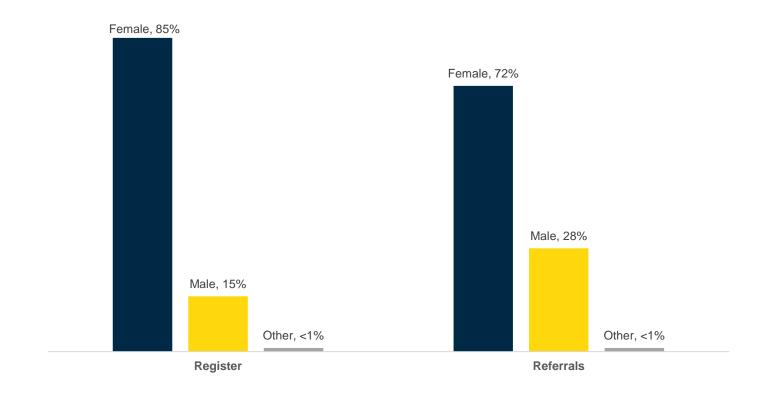




Social Care Register by Employment Sector 31 Mar 2023 (n=37148)



Gender Profile of Referred Individuals







Consensual Disposal Sanctions (n=108)	% of disposal type	Committee Sanctions (n=142)	% of disposal type
		Conditions of Practice	
Removal by Agreement	15%	Order	2%
Undertakings	15%	Removal Order	67%
Warning	70%	Suspension Order	14%
		Warning	17%



What can we learn

- Supporting compliance for the 99%; use our Learning Zone resources
- Most referrals relate to poor care practice; not malevolent in intent
- Importance of good induction
- More ongoing support for those most of risk of being referred to FTP
- What to be most alert to in particular service settings
- Understanding the referral thresholds







Regulator

Organisation

Team/Peers

Individual Practitioner

Keeping Connected

- Learning Zone Resources
- Project Echo
- Sector Engagement









Working together. Making a difference.



Northern Ireland Social Care Council 4th Floor, James House 2 Cromac Avenue Belfast, BT7 2JA







